TOHOKU UNIVERSITY AGRICULTURAL LIBRARY

Guide



Library Hours

Open

	Monday - Friday	Sat., Sun. and holidays	
Lecture term	09:00 - 20:00	Closed	
Others (Vacation)	09:00 - 17:00	Closed	

Close

- Saturdays / Sundays / National Holidays
- Year-end / New Year
- * For other exceptions please check our notice board or website.

Night and closed days

• Members of Graduate School of Agricultural Science and Faculty of Agriculture can enter the library during the time mentioned below.

Locturo torm	07:00 - 09:00
Lecture term	20:00 - 24:00
Others (Vacation)	07:00 - 09:00
	17:00 - 24:00
Saturday - Sunday	07:00 - 24:00

Library Membership and Guidelines

• To use the library, you need to have one of the ID cards shown below. If you don't have any of these, contact the service desk.

Users	Card	Issuing Section		
Staff	Staff Card	General affairs section		
Students	Student Card	Instruction section		
Others (*1)	Library user card	Agricultural Library (*2)		
General public	Library user card	Agricultural Library		

(*1) Researchers, Research Students, Auditors, and so on.

(*2) If you are a staff member not affiliated with Faculty of Agriculture, please contact the library of your department.

Entering

- Swipe your card through the scanner to open the door.
- If you don't have your ID card, use the interphone to contact the staff.
- An electronic security device has been set. If you have a pacemaker, please call the staff through the interphone.

Library Circulation

• To check out materials, bring them to the service desk with your ID card. You can also use a self-checkout machine. (Some materials are not included.)

Number of materials that may be borrowed & Loan period									
	Reading room /		Shared stack room		Books from other				
	Lounge				on-campus libraries				
	Number	Duration	Renewal	Number	Duration	Renewal	Number	Duration	Renewal
Faculty members Graduate students	10	2weeks	1 time	5	2weeks	1 time	5	2weeks	1 time
Undergraduate Students, others	5								

Number of materials that may be borrowed & Loan period

• Before the due date, you can renew materials by "Check Status of Loan/Reservation" on "MyLibrary". You cannot renew if the material is reserved by someone else or if you have overdue materials.

Returning

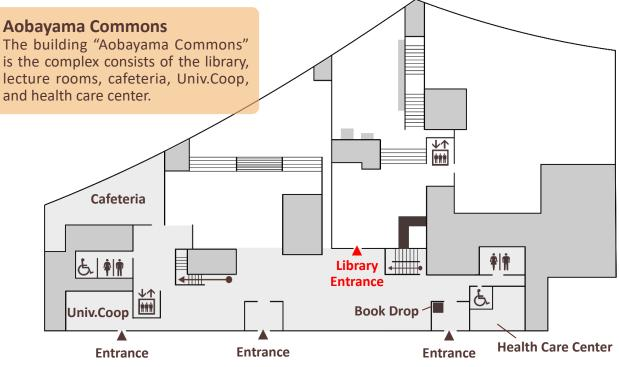
• When you return materials that you borrowed from Agricultural Library and other on-campus libraries, bring them to the service desk. When the library is closed, put them into the book drop located near the entrance. (Some materials are not included.)

Reservation / Delivery

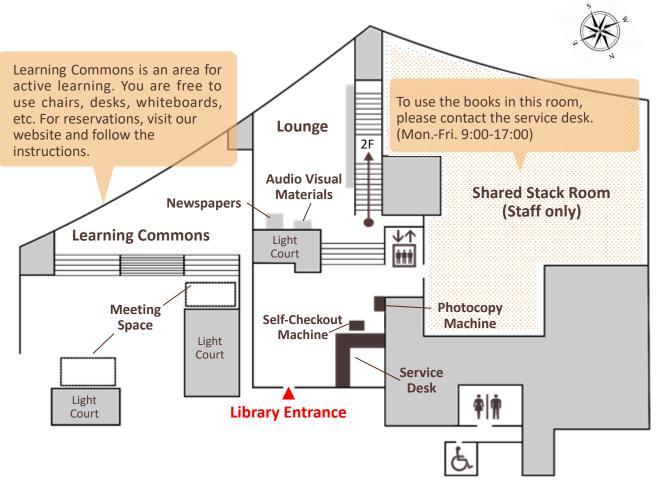
- You can reserve materials which are already on loan.
- You can request or reserve books from other on-campus libraries and get them delivered to Agricultural Library.
- Please log in to "MyLibrary" and request from the "Reserve" button on "Online Catalog".
- Some materials cannot be reserved or requested.

Floor Guide

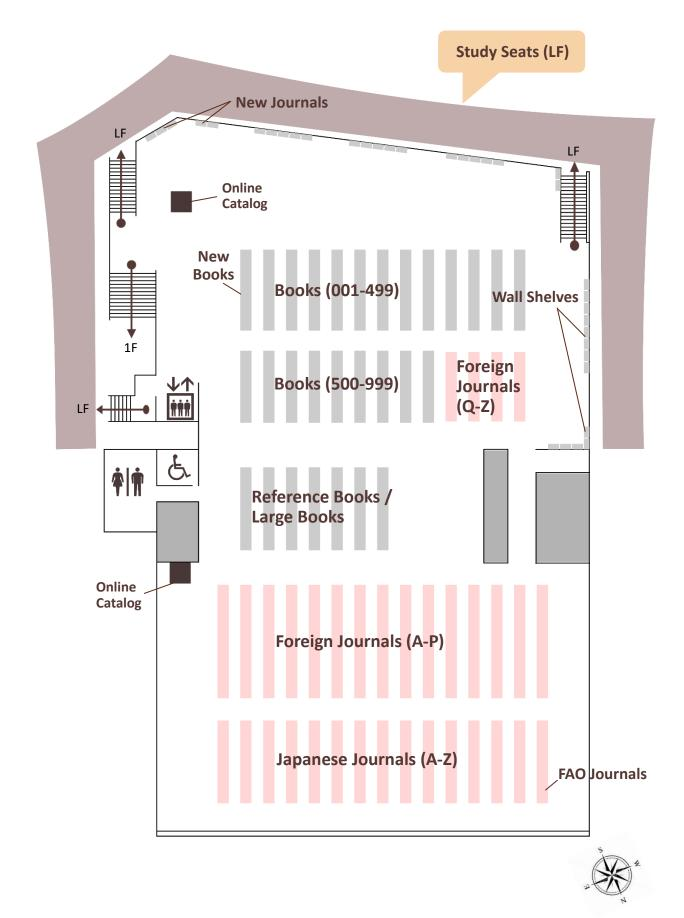
1 F Overall view



1 F Library area



2 F Library area



Copying

- There is a coin-operated copying machine for private expense beside the services desk. If you wish to make photocopies for the laboratory's expense, please ask the library staff.
- When making photocopies of the library's materials, please fill out the application form and bring it with photocopies to the service desk.

Document Supply & Inter-Library Loan

• If you can't find what you are seeking in Agricultural Library, you can request photocopies of articles or use the Inter-Library Loan service. You can request them through "Online Catalog" or "Applies for the photocopy/loan" of "MyLibrary".

Fees:

	Intramural	Other institutions
Photocopy Black & White / Color (1p)	¥20 / ¥40	¥35-60 / ¥60-100 +postage
Inter-Library Loan	Free (On-campus delivery service)	Postage

Payment: Laboratory expense (need approval in advance) or cash (private expense). Time requirement: All articles require about 1 week on average. If you request rare or overseas articles, note that it will take several weeks to receive them.

Learning Commons

- Learning Commons is an area for active learning. You are free to hold events such as seminars, class works, group activities, workshops, and lecture meetings.
- You can borrow the equipment listed below. Projector/screen/laser pointer/speakerphone for online meetings/microphone set/mic stand/display panel/presentation desk/lectern/signboard/reception desk/ power strip, etc.
- If you wish to make a reservation, please visit our website and follow the instructions.

PC / Wi-Fi

- Campus Wi-Fi (eduroam) is available inside the library.
- There are PCs available for loan. Loans can be made during opening hours, and they cannot be taken outside the Aobayama Commons.
- You can send a print order from a designated computer to a photocopy machine (private expense).

Online Services https://www.library.tohoku.ac.jp/en

- Library website provides a variety of web services as below.
- Online Catalog (OPAC)

Tohoku University library's holdings can be searched through the online catalogue. You can search for theses of graduate students of Agricultural Department in Institutional repository yourself. If you wish to read the actual dissertation /thesis, please ask the library staff.

- MyLibrary Only for university members Check status of loan/reservation/interlibrary loan/ photocopy request/purchase request
- Electric resources *Only for university members* Databases, e-journals, and e-books can be available.

Reference Service / Instruction Services

- The library staff is always ready to advise and assist you in accessing library materials and information. Please ask the staff if you have any questions.
- We offer services such as general guidance on using the library or specific guidance for using databases etc., for individuals, groups or classes on demand. Contact the staff for further information and consultation.

For the General Public

- General public can use Agricultural Library for research purposes.
- For photocopying, fill in the photocopy application form and submit it to the service desk.
- Please take into consideration of students during the examination period.

Notice

Only bottled drinks are allowed.

No eating or drinking except in a specified area.

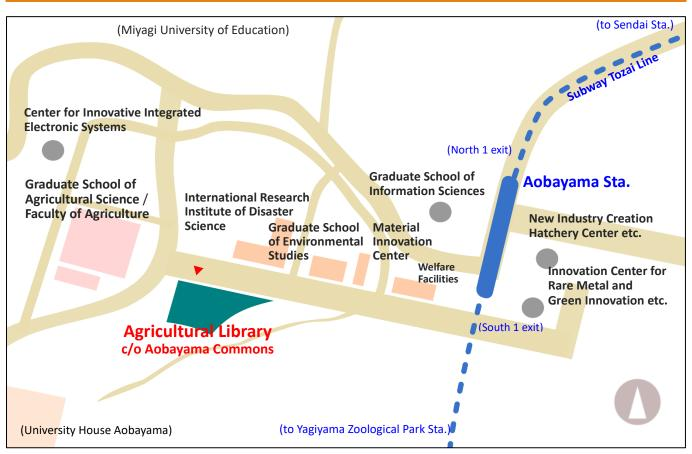
No talking on the phones.



No smoking on premises.

Get permission from the service desk for taking photos.

Access



By Subway

Get on the subway Tozai Line bound for Yagiyama Zoological Park at Sendai Subway Station and get off at "Aobayama" station. 5 minutes walk from the exit 'South 1'.

Contact

